Using Tags for new issues in Libby

In Libby its possible (and easy) to create alerts for when new issues of magazines you want come out.

Creating a Smart Tag to be notified of new magazine issues



Welcome to

newest +*

Solihull Metropolitan Borough Council





popular +



random 🕫



available now 5k

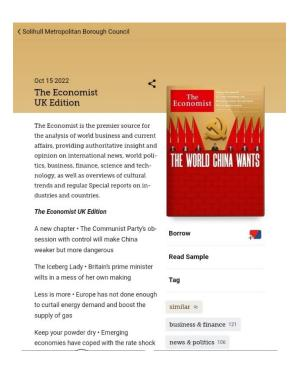
You can find details of the over 400 UK titles and over 5000 magazine titles available to borrow from the Libby front page or by clicking on the Magazines page.







Click on the magazine title you are interested in.

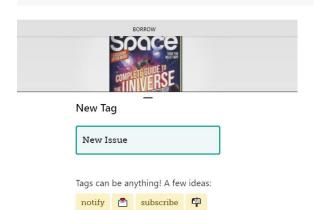


Borrow the magazine and you will be prompted to set a Tag.

If you have already set up the Tag for other titles, you can click on Tag and assign the Tag to this title. Notify Me: Series
Would you like to be notified of new issues? Add your Notify Me tag to this title to subscribe.

New issue: Not Now

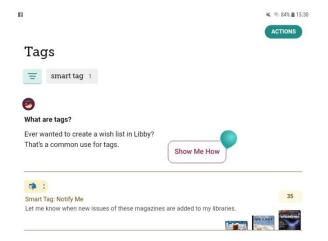
If you have already created a Tag, that one will be offered.



Notify Me

If not, you can create a new one

Call the Tag what you want, this one is New Issue, then Create.



Notifications will appear:

- On your tablet with other notifications eg news
- Under the large symbol in the middle of the menu buttons (ringed in red). A number of notifications will show, click on the symbol and the notifications will show here



You can manage your Tags on the Tag page (ringed in blue).

Here you can see what tags you have placed and get a guide on how to create them.

